## **CONFERENCE CALL WITH ANALYSTS** 9M 2022 RESULTS



9 November 2022

#### **9M 2022 RESULTS**



Summary of Consolidated Statement of Income

€ Million	9M 22	% sales	9M 21	% sales	% 22/21
Sales	2,728.2	100.0%	2,041.8	100.0%	33.6%
EBITDA	482.3	17.7%	381.7	18.7%	26.4%
D&A	(179.2)	6.6%	(157.6)	7.7%	13.7%
EBIT	303.1	11.1%	224.1	11.0%	35.3%
Fin. income (expense), incl. from investments	9.3	0.3%	(0.6)	0.0%	-
Taxes	(76.7)	2.8%	(54.6)	2.7%	40.5%
Tax rate	24.6%		24.4%		
Net Result	234.8	8.6%	168.7	8.3%	39.2%

#### **Q3 2022 RESULTS**



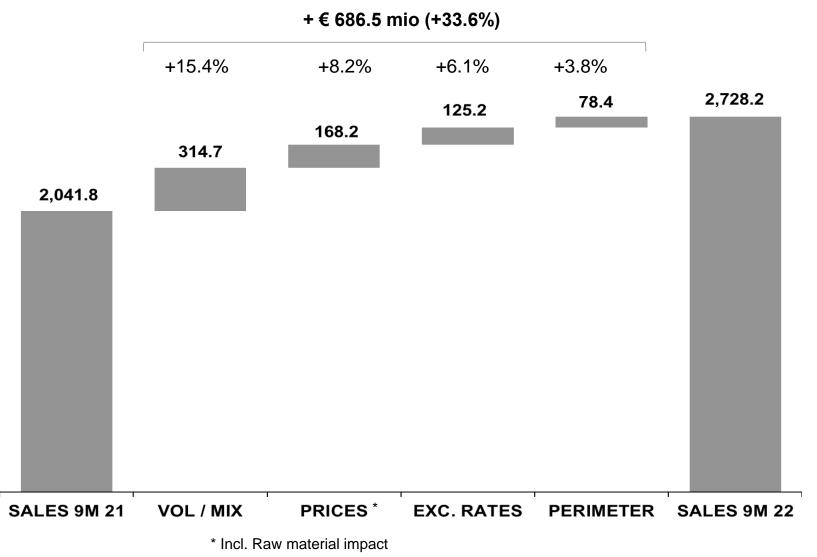
Summary of Consolidated Statement of Income

€ Million	Q3 22	% sales	Q3 21	% sales	% 22/21
Sales	981.8	100.0%	681.0	100.0%	44.2%
EBITDA	177.0	18.0%	111.4	16.4%	58.8%
D&A	(61.4)	6.3%	(53.2)	7.8%	15.5%
EBIT	115.6	11.8%	58.3	8.6%	98.3%
Fin. income (expense), incl. from investments	(1.5)	0.2%	(3.0)	0.4%	-50.7%
Taxes	(27.8)	2.8%	(13.3)	1.9%	109.2%
Tax rate	24.3%		24.0%		
Net Result	85.9	8.7%	41.7	6.1%	105.9%

#### 9M 2022 REVENUES



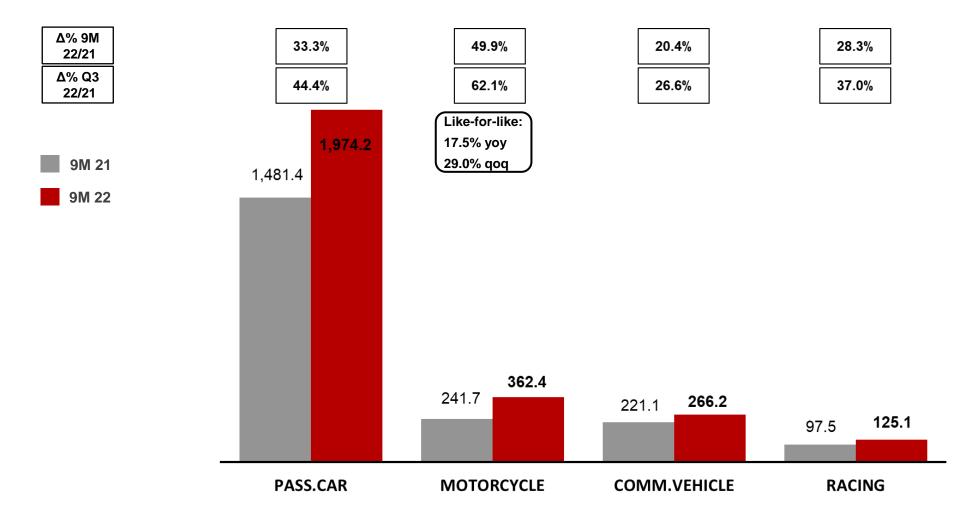
(€ Mio)



#### **9M 2022 REVENUES BY APPLICATION**

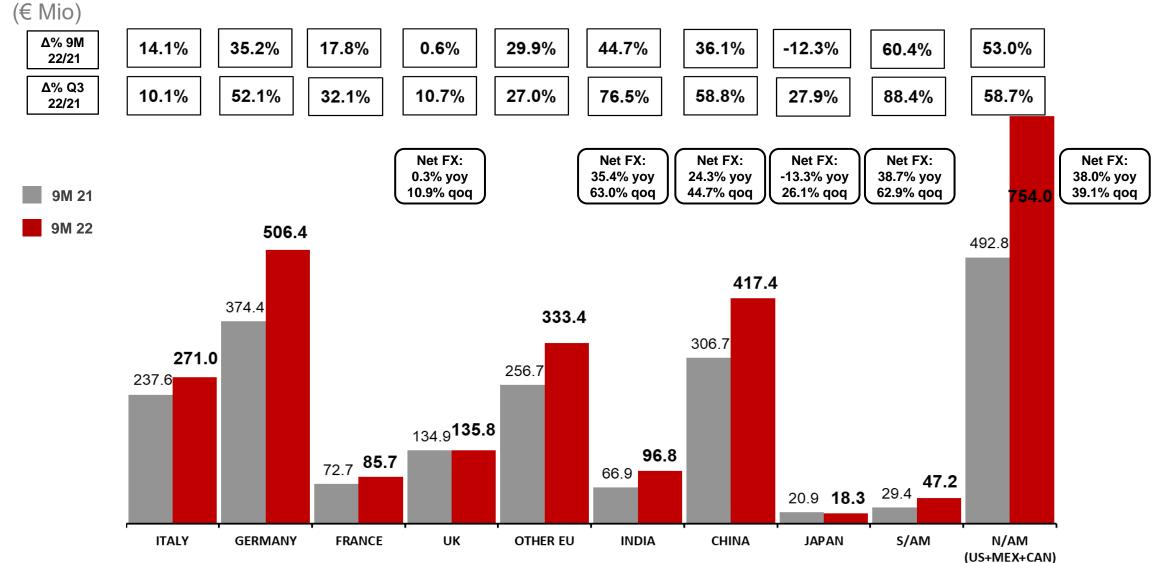


(€ Mio)



#### 9M 2022 REVENUES BY AREA





9 November 2022 9M 2022 RESULTS

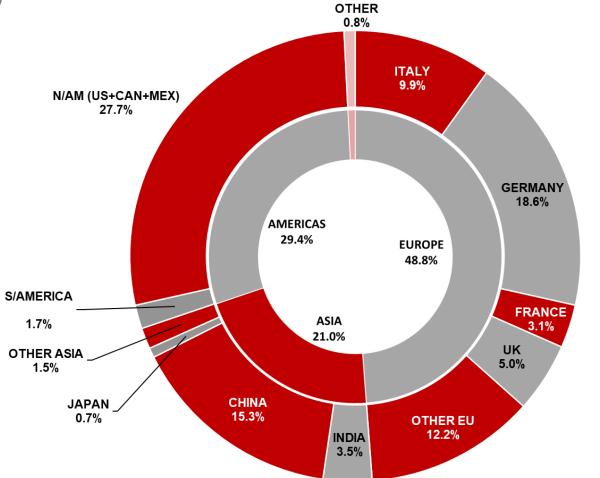
Restricted. © Brembo S.p.A. reserves all rights of use and disposal, under the protection of the law, also in connection with I.P.R., as well as copying and passing on to third parties

**6** | 15

#### 9M 2022 REVENUES BY AREA



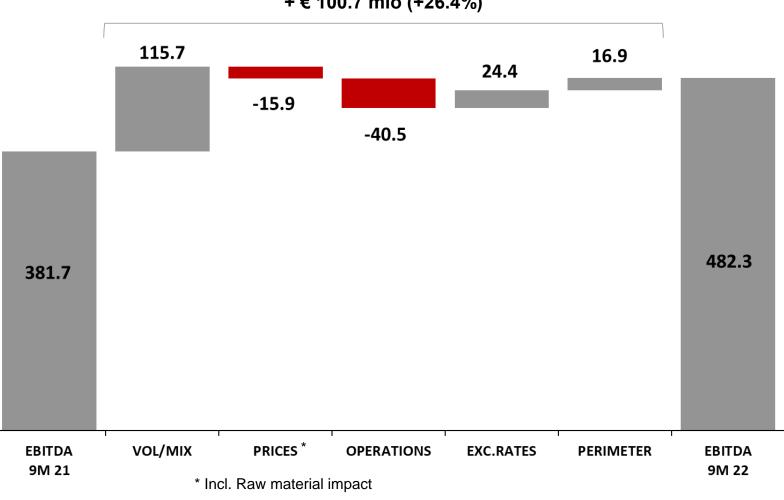
(% on tot. revenues)



9 November 2022 9M 2022 RESULTS

#### **9M 2022 EBITDA** (€ Mio)





+ € 100.7 mio (+26.4%)

**9M 2022 RESULTS** 9 November 2022

#### **FINANCIAL CHARGES**



€ Million	9M 22	9M 21	Δ 22/21
Net financial charges - fin. debt	(5.5)	(4.1)	(1.4)
Net financial charges - IFRS 16	(4.0)	(3.8)	(0.2)
Net exchange rate differences *	11.0	3.4	7.6
Financial income from investments	7.8	4.0	3.9
Total net financial income	9.3	(0.6)	9.8
Cost of net fin. debt of which:	1.6%	1.2%	
Cost of financial debt	1.3%	0.8%	
Cost of IFRS16	2.4%	2.5%	

\*Incl. currency derivatives measured at fair value.

#### **TAX RATE**

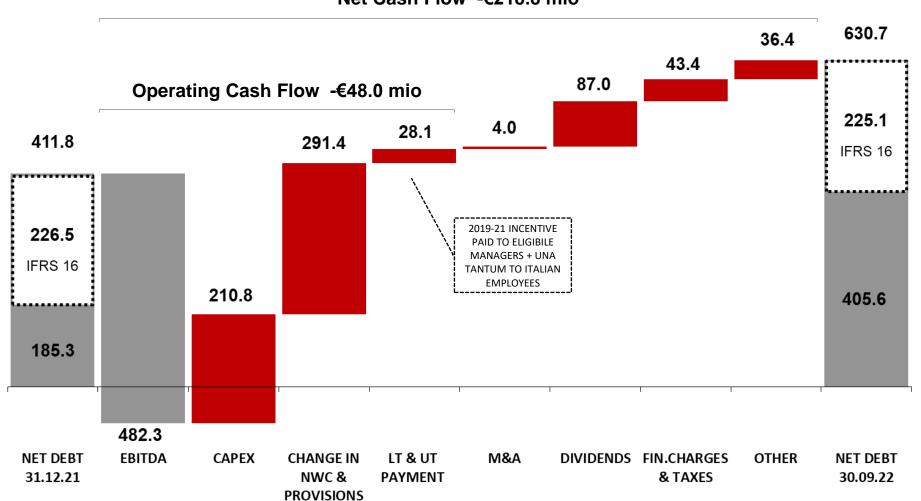


€ Million	9M 22	9M 21	Δ 22/21
Current taxes	76.8	46.9	29.9
Deferred taxes	(0.0)	7.8	(7.8)
Total taxes	76.7	54.6	22.1
Pre-tax profit	312.4	223.5	88.9
Tax rate	24.6%	24.4%	
Other	(0.2)	0.0	(0.2)
Total taxes net of extraordinary effects	76.5	54.6	21.9
Tax rate net of extraordinary effects	24.5%	24.4%	

### **NET FINANCIAL DEBT**



(€ Mio)



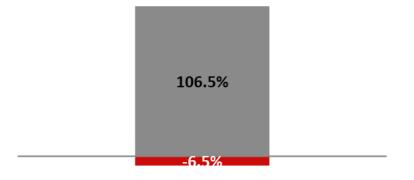
#### **NET DEBT STRUCTURE**



€ Million	30.09.2022	31.12.2021	Δ 22/21
Current financial assets	320.9	563.1	(242.1)
Current financial liabilities	279.6	253.3	26.4
Short-term debt	(41.3)	(309.8)	268.5
Non-current financial assets	0.0	0.0	0.0
Non-current financial liabilities	672.0	721.6	(49.7)
Long-term debt	672.0	721.6	(49.7)
Net debt	630.7	411.8	218.8

#### **NET DEBT STRUCTURE AT 30.9.2022**



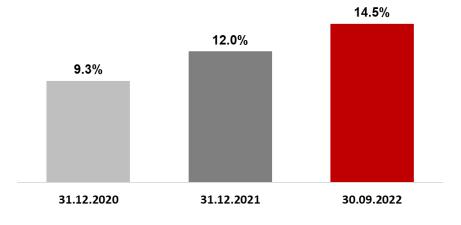




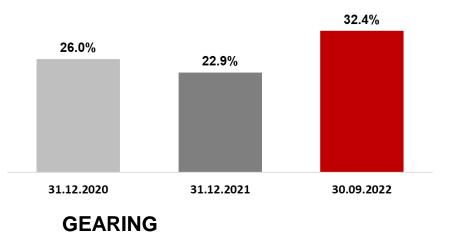
9 November 2022 9M 2022 RESULTS

#### **MAIN RATIOS**

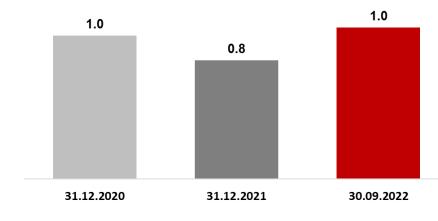
# 9.6% 12.9% 9.6% 1 31.12.2020 31.12.2021



R.O.I.



R.O.E.



Ebitda, Ebit and Net Profit 12 months rolling

#### NET DEBT/EBITDA

Restricted. © Brembo S.p.A. reserves all rights of use and disposal, under the protection of the law, also in connection with I.P.R., as well as copying and passing on to third parties



() brembo



## THANK YOU

The Manager in charge of the Company's financial reports, Andrea Pazzi, declares, pursuant to paragraph 2 of Article 154-bis of Italy's Consolidated Law on Finance, that the accounting information contained in this document corresponds to the documented results, books and accounting records.